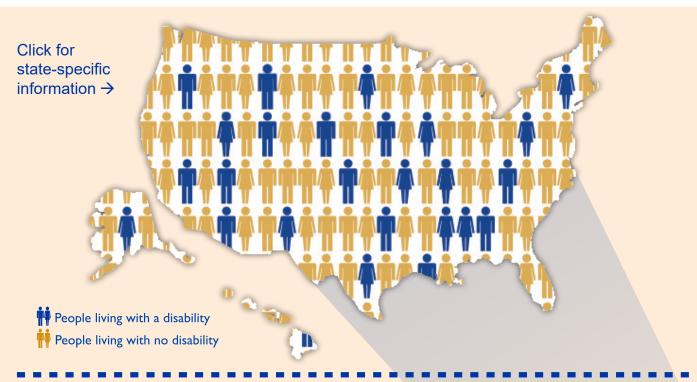
Disability Impacts







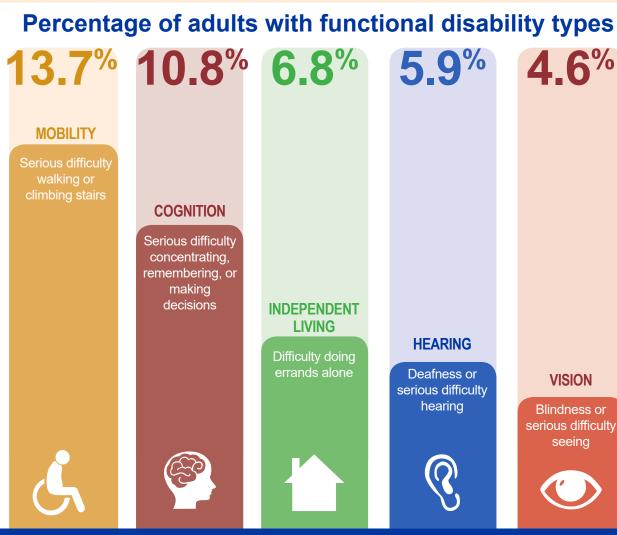
61 million adults in the United States live with a disability



(1in 4)

of adults in the United States have some type of disability







COMMUNITIES Disability is especially common in these groups:



adults age 65 years and older

Disability and

a disability


Non-Hispanic

American Indians/

Alaska Natives

women have

have a disability



HEALT

have a disability **Disability and**



38.2% 26.2%

With

Disabilities

Adults living with disabilities are more likely to

HAVE OBESITY



Disability and Healthcare ACCESS			
	HAVE DIABETES	16.3%	7.2%
	HAVE HEART DISEASE	11.5%	3.8%
	SMOKE	28.2%	13.4%

Healthcare access barriers for working-age adults include



do not have a usual healthcare provider adults with disabilities (18-44 years)



adults with disabilities (45-64 years)

in the past year did not have a routine check-up

in the past year

have an unmet

healthcare need

because of cost



Making A **FFERENCE** PUBLIC HEALTH IS FOR ALL OF US





